## **GRACE COV CHURCH** FOW TO CREATE ASIDESHOW





## **OUR PROJECTORS AND SLIDES ARE SET UP FOR A WIDE PRESENTATION**

#### Always choose



## TITLE

# GRACECOV ( SLIDESHOW BASICS

### SUBTITLE

- Points are to help people to focus on the main thought.
- They should be clear and easy to read.
- Just the facts. Leave "wordy" explanations for the preach or your notes.
- Never smaller than 30 font size!!!!!
- If all your points don't fit on one slide you either need to edit them or else make another slide.





# BANK GOTHIC SubTitle Size 56 Futura Points & Body

Raleway

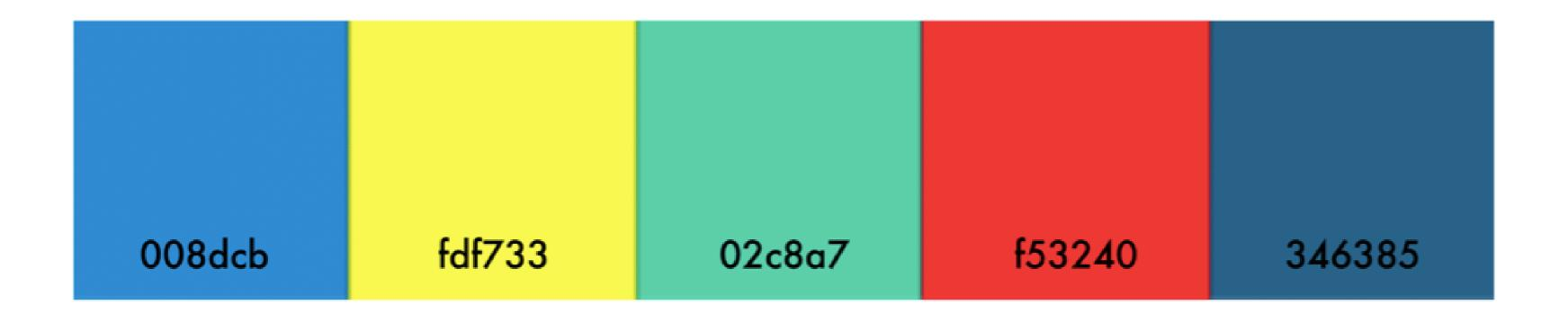
GRACECOV | SLIDESHOW BASICS

#### These are our BRAND fonts

# Title Size 105

# 32 No smaller!





GRACECOV | SLIDESHOW BASICS


#### These are our BRAND colours and codes (each colour has a unique code.

## **GRAPHICS AND IMAGES**

### Creates interest in your topic.

- Use a high quality image.
- Google search for images are often of a suspect quality as well as may have copyright restrictions.
- Anything that has a watermark over it has a copyright.
- A great site for photos of a high quality which are free to use is **UNSPLASH.COM**
- Avoid "cheesy" clipart!





#### FEELING LOST?


Don't worry there is help





Both Powerpoint and Keynote have some great templates.

Canva.com is a great website that allows you to create almost anything for FREE including wide presentations.



#### We add new Grace Cov templates saved on Dropbox. You can email the office and we'll send you a link.